
# 21 must-watch webinars and commented cases on immediacy







Dr. Eirik SalvesenDDS,Stavanger, Norway

#### Dear colleague,

The crisis we have been experiencing has massively affected our ability to treat patients which in turn has impacted our businesses and the way we operate.

As we resume work it is very likely that the practices that have embraced the concept of immediacy will be **better equipped** than those that have not. As a matter of fact, the benefits that have made immediate treatments so attractive to patients and dental professionals will prove even more relevant moving forward. **Rising patient expectations** around shorter time to teeth, fewer appointments or limited exposure to the risk of contagion will have to be met in order for practices to remain relevant. Similarly, practices will be well-advised to enquire into ways to **accelerate revenue generation** and **increase efficiency**. For many of us, this is an opportunity to investigate how we can **adapt and upgrade** the way we work.

Now that our focus is back on treating our patients the best we can this prime collection of webinars and commented clinical cases can serve as an inspiration to further develop our skills, workflows or business acumen. Experienced and pioneering clinicians share their expertise, insights and best practices about the latest developments in immediacy—from advanced implant systems to innovative digital worfklows.


Enjoy the videos!

Best regards, Dr. Eirik Salvesen


# CONTENT

#### Take immediacy to the next level

- Dr. Edmond Bedrossian (San Francisco, United States): Introducing Straumann® ImmediaXy™: a true end-to-end solution
- Immediacy: make your practice fit for the future
  - ▶ Dr. Steven Bongard (Toronto, Canada): Incorporating immediacy procedures as a practice builder
- When to do immediacy?
  - Dr. Eirik Salvesen (Stavanger, Norway): Decision making – immediacy or not?
- Push boundaries in immediate treatments with Straumann® BLX
  - ► Dr. Abid Faqir (Glasgow, United Kingdom): Straumann® BLX the immediate solution
  - Dr. Algirdas Puišys (Vilnius, Lithuania):
     Crestal bone stability after immediate implant placement in molars
  - ▶ Dr Alfonso Rao (Bristol, United Kingdom): Straumann® BLX: understand the key elements of this implant to maximise the benefits
- The aesthetic zone
  - ▶ Dr Alfonso Rao (Bristol, United Kingdom): Implants in the aesthetic zone tips and tricks to achieve a predictable result



- Boost your practice productivity with Straumann® Smile in a Box
  - ▶ Dr. Ryan Lewis (Louisville, United States): Contemporary protocols for digitally planned implant placement
- Meet increasing patient expectations with the digital workflow
  - Dr. William Martin & Dr. Luiz Gonzaga (Gainesville, United States): Digital workflow in immediate implant situations
  - Dr Abid Faqir (Glasgow, United Kingdom):
     Optimised implant placement using guided surgery
  - Dr Ross Cutts (Gloucestershire, United Kingdom): Intraoral scanning in Implant Dentistry
  - ▶ Dr Jonathan Kennair (Manchester, United Kingdom): Introduction to coDiagnostiX
- Accelerate revenue generation with Straumann® Pro Arch
  - Dr Abid Faqir (Glasgow, United Kingdom): Immediacy using ProArch BLX
  - ▶ Dr. Edmond Bedrossian & Dr. Armand Bedrossian (San Francisco, United States): Immediate treatment protocols for the edentulous maxillae
  - Dr. Lawrence Brecht (New York City, United States) & Dr. Edmond Bedrossian (San Francisco, United States):
     Optimising success in immediacy the systems approach: prosthetics designed to optimize the implant platform



- Dr Andew Legg (Manchester, United Kingdom): Treatment planning for the edentulous maxilla - what are the options?
- Biomaterials and Immediacy
  - Dr Andoni Jones (Dublin, Ireland): Immediacy - the importance of biomaterials selection and implant design
- Raise the bar in predictability with Straumann<sup>®</sup> SLActive<sup>®</sup>
  - ▶ Dr. Shakeel Shahdad (London, United Kingdom):
     Osseopromoting properties of the SLActive® surface: clinical learnings
- Commented clinical cases
  - Dr. João Caramês (Lisbon, Portugal):
    Immediate double-arch restoration with Straumann® Pro Arch BLX
  - ▶ Dr. Massimo Frosecchi (Florence, Italy): Immediate guided full-arch rehabilitation with Straumann® Pro Arch BLT
  - Dr. Arndt Happe (Münster, Germany):

## Take immediacy to the next level

Introducing Straumann® ImmediaXy™: a true end to end solution

#### The speaker

**Dr. Edmond Bedrossian**San Francisco, United States

#### Webinar details

**Changing partner companies** is one of the few far-reaching decisions a clinician can make as it potentially impacts many aspects in their practice. Therefore it should be made after careful consideration.


In this webinar, Dr. Bedrossian shares the reasons behind his **switch to Straumann** after decades of partnership with another company. Moreover, he explains why Straumann ImmediaXy can take immediate treatments to the next level.



## Immediacy: make your practice fit for the future Incorporating immediacy procedures as a practice builder

#### Webinar details

- This online lecture will focus on the **business rationale** and the tremendous potential **financial impact** that offering immediacy can have on your implant practice. It also presents a review of the underlying principles and indications for its implementation. There will be an emphasis on specific prosthetic and surgical protocols as they relate to immediate treatment indications.
- Learning objectives:
  - Understand the rationale for adapting immediate implant solutions to your dental practice
  - Understand the rationale, indications and contra-indications for immediacy
  - Understand the specific prosthetic and surgical protocols for this approach



watch webinar



**Dr. Steven Bongard** Toronto, Canada

# When to do immediacy? Decision making – immediacy or not?

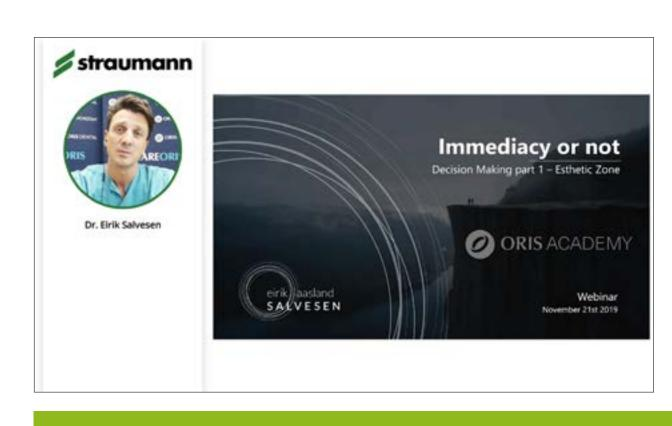
#### The speaker



**Dr. Eirik Salvesen**Stavanger, Norway

#### Webinar details

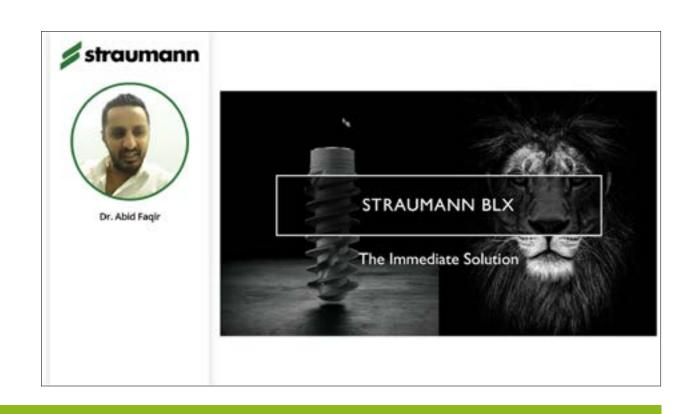
- The primary goals of implant treatment, as defined by Buser and coworkers, are successful treatment outcome, high predictability, good long-term stability and low complication rate.
- The secondary goals of are the lowest number of surgical interventions, low pain and morbidity during healing, short healing periods and short overall treatment time. Does immediacy really offer a chance to obtain **both the primary and secondary goals?**
- By the end of this Webinar you will understand:
  - The difference between conventional and immediate protocols
  - The benefits and limitations of the different approaches
  - The case selection criteria for immediate procedures
  - The needs for introducing immediate protocols in your clinical practice



## Push boundaries in immediate treatments with Straumann® BLX Straumann® BLX – the immediate solution

## Webinar details The speaker

• This webinar will discuss and address the need for immediate implant placement, and the immediate restoration to allow ideal tissue maturation and the ability for your patients to continue to function. The indications and options will be provided with protocols discussed, to make this important treatment modality **as predictable as possible**.





**Dr. Abid Faqir**Glasgow, United Kingdom

## Push boundaries in immediate treatments with Straumann® BLX

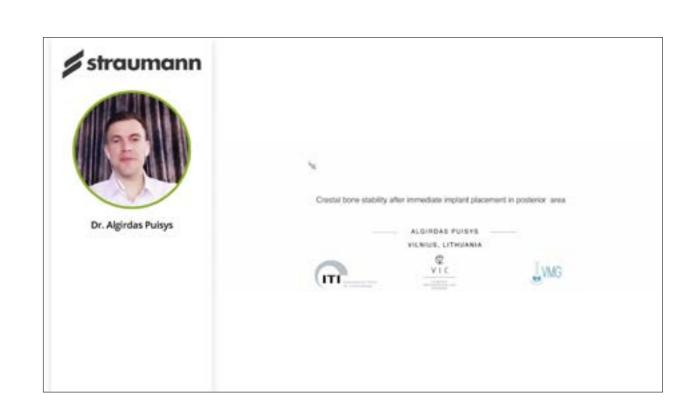
Crestal bone stability after immediate implant placement in molars

#### The speaker

**Dr. Algirdas Puišys** Vilnius, Lithuania

#### Webinar details

- Achieving an optimal result by replacing a single missing tooth with an implant immediately after tooth extraction is a demanding procedure even in this high-technology time, and **especially in the molar area**.
- Starting with an atraumatic extraction, the 3D positioning, individualized healing abutments, influence of implant design, as well as implementing CAD/CAM and bone augmentation will be discussed during the webinar.
- Learning objectives:
  - Immediate implant placement in molar area
  - 3D positioning of the implant
  - Individualized healing abutment
  - Bone grafting



# Push boundaries in immediate treatments with Straumann® BLX Straumann BLX: understand the key-elements of this implant to maximise the benefits

Webinar details The speaker

• In this webinar we are discussing the unique features of BLX implant and how using this system can help to increase the treatment options in challenging clinical cases.







**Dr Alfonso Rao**Bristol, United Kingdom

#### The aesthetic zone

Implants in the aesthetic zone tips and tricks to achieve a predictable result

#### The speaker

**Dr Alfonso Rao**Bristol, United Kingdom

#### Webinar details

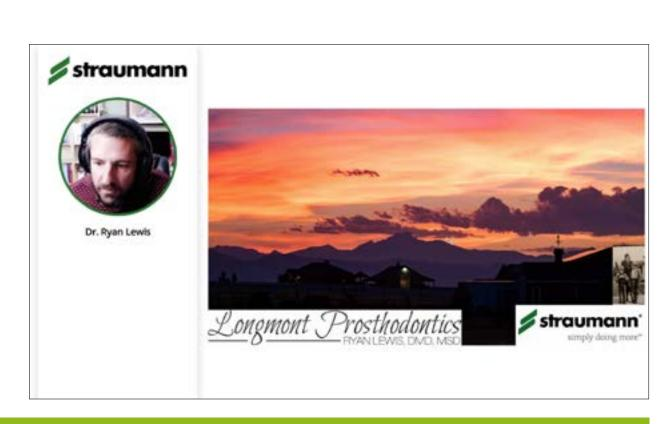
• Implant placement in the aesthetic area is challenging and often advanced or complex (SAC), we are discussing tips and tricks and analyse few key elements that are helping to achieve predictable result.



# Boost your practice productivity with Straumann® Smile in a Box Contemporary protocols for digitally planned implant placement

#### Webinar details The speaker

- Digital dentistry is an evolving field which allows for streamlined workflows and enables clarity in communication between surgical, restorative and lab teams. The webinar will discuss new contemporary concepts that will **differentiate your practice**.
- Learning objectives:
  - Review the current options and protocols for digital implant planning
  - Understand how digital treatment planning increases efficiency and clinical outcomes
  - Detail the benefits of digital communication between the surgeon, restorative doctor and laboratory





**Dr. Ryan Lewis**Louisville, United States

# Meet increasing patient expectations with the digital workflow Digital workflow in immediate implant situations

#### The speakers

## Webinar details



**Dr. William Martin**Gainesville, United States



**Dr. Luiz Gonzaga**Gainesville, United States

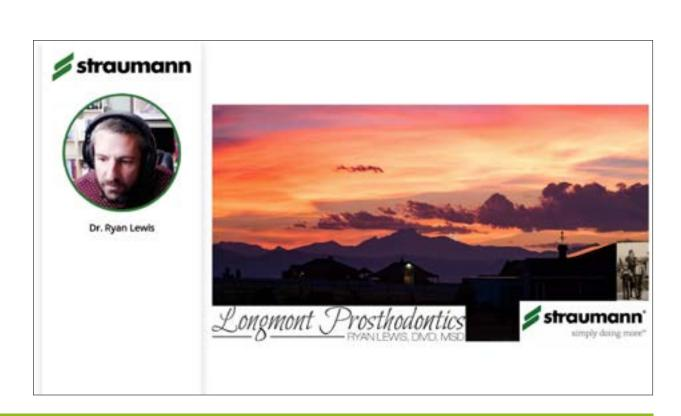
- The immediate replacement of missing teeth and the esthetic demands of patients have become focal points in today's implant practice. Nowadays, technology allows for the treatment steps to be pre-planned to reduce complexity for the surgeon and the restorative dentist at the time of surgery. This lecture will focus on the technology utilised to plan and order guided templates and provisional restorations in an effort to streamline the treatment and provide seamless experience for the patient.
- Learning objectives:
  - Recognize the relevant clinical factors in the assessment of patients for immediate placement and loading workflows in short-span situations
  - Understand the "Smile in a Box" workflow
  - Become familiar with the abutments and materials involved in single-tooth restorations



# Meet increasing patient expectations with the digital workflow Optimised implant placement using guided surgery

#### Webinar details The speaker

- Meet increasing patient expectations with the digital workflow
- Optimised implant placement using guided surgery
- Overview of free hand, fully guided, pilot guided and navigation surgery techniques
- Use of Straumann® Smile in a Box





**Dr. Abid Faqir**Glasgow, United Kingdom

# Meet increasing patient expectations with the digital workflow Intraoral scanning in Implant Dentistry

#### The speakers

**Dr Ross Cutts**Gloucestershire, United
Kingdom

#### Webinar details

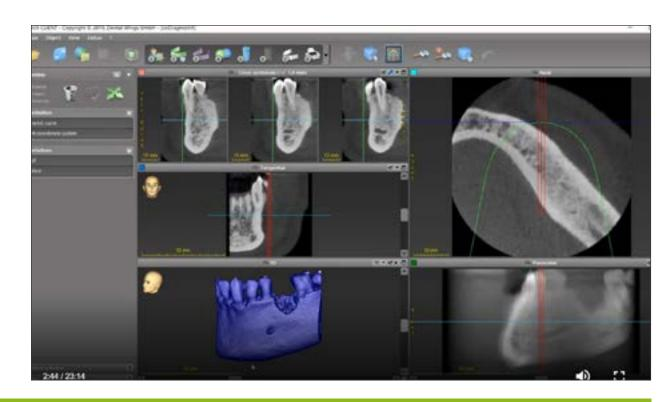
- · Aimed at outlining what an intraoral scanner is and what it is used for
- To look at the various uses of intraoral scanners
- To look at the properties of different intraoral scanners
- To look at the benefits to clinicians, patients and laboratories of the introduction of intraoral scanning and creating a digital workflow



# Meet increasing patient expectations with the digital workflow Introduction to coDiagnostix

#### Webinar details

- This webinar introduces the coDiagnostiX software and provides a presentation on the functionalities to demonstrate all the necessary steps in order to carry implant planning and guide creation.
- Introduction to coDiagnostiX
- Implant planning and design of surgical guides



watch webinar



**Dr Jonathan Kennair**Manchester, United
Kingdom

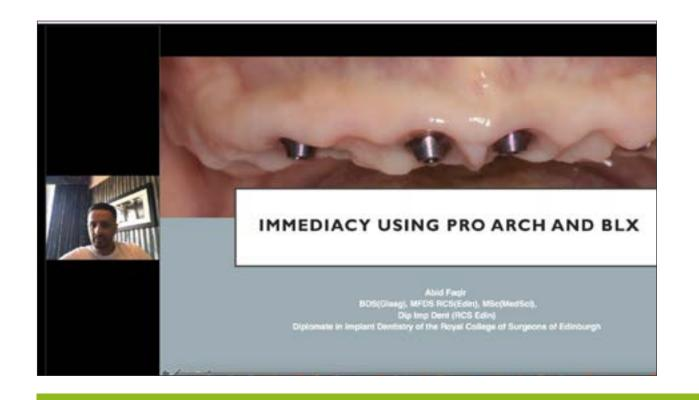
#### Accelerate revenue generation with Straumann® Pro Arch Immediacy using ProArch BLX

#### The speakers

**Dr Abid Faqir**Glasgow, United Kingdom

#### Webinar details

- This webinar discusses the overview of using immediacy with Straumann® ProArch and BLX when treating failing or failed dentition
- Consideration for an immediate full arch fixed solution
- Full arch implantology
- Factors influencing early stage osseointegration
- Use of tilted implants
- Learning objectives:
  - 1. Why do we use ProArch
  - 2. Which patients do we treat using ProArch
  - 3. Factors to consider when planning
  - 4. Is it a predictable approach



## Accelerate revenue generation with Straumann® Pro Arch Immediate treatment protocols for the edentulous maxillae

#### Webinar details


- This presentation will showcase the **pre-treatment evaluation protocol** for patients with edentulous maxillae. With a simple 1-2-3 algorithm, STL and DICOM files can be transferred from the scanning software to coDiagnostiX®.
- Modification of the surgical protocols and algorithm for reaching adequate insertion torque are essential and will be presented. Biomechanical principles including the number and distribution of implants will also be discussed.
- Learning objectives:
  - Evaluation protocols to determine if the patient has a tooth-only or a composite defect
  - Pre-operative merging of STL files with DICOM files for treatment planning
  - In-depth understanding of the number and distribution of implants



▶ watch webinar



**Dr. Edmond Bedrossian**San Francisco, United States



**Dr. Armand Bedrossian**San Francisco, United States

## Accelerate revenue generation with Straumann® Pro Arch

Optimizing success in immediacy – the systems approach: prosthetics designed to optimize the implant platform

#### The speakers

**Dr. Lawrence Brecht**New York City, United States



**Dr. Edmond Bedrossian**San Francisco, United States

#### Webinar details

- As clinicians, we often focus solely on the type of implant that is placed in the bone when we prescribe an immediate implant placement protocol for a patient. While this is an important consideration, clinicians often overlook the **importance of the prosthetic components**.
- In this presentation, an oral surgeon and a prosthodontist present how a system designed with immediacy in mind facilitates **both the surgical and the prosthetic phases** of immediate implant treatment situations.
- Learning objectives:
  - Understand the benefits of utilixing a system designed specifically for immediacy
  - Understand the unique qualities needed for prosthetic components
  - Understand the surgical-prosthetic-laboratory workflow in immediacy situations



## Accelerate revenue generation with Straumann® Pro Arch Treatment planning for the edentulous maxilla - what are the options?

#### Webinar details

- In this lecture Dr Legg will discuss the various options available for full arch implant reconstruction. He will explain how immediate full arch loading has evolved to become a popular treatment modality across the world.
- With the ever increasing trend for immediacy Dr Legg will present cases highlighting the need for robust patient selection, clearly defined treatment protocols as well as the need for long term maintenance.
- This webinar will look at both the failing dentition and edentulous maxilla and look at the various solutions available to us as implant dentists. We will look at a how we decide which is the best option available to our patients as well as the risks, costs and benefits of each treatment modality
- LearningObjectives:
  - 1. Identify the options available for full arch implant reconstruction
  - 2. Discuss immediate full arch reconstruction and the need for clear treatment protocols



#### watch webinar



Dr Andew Legg Manchester, United Kingdom

## Biomaterials and Immediacy

Immediacy - the importance of biomaterials selection and implant design

#### The speaker

**Dr Andoni Jones**Dublin, Ireland

#### Webinar details

• Immediate implants have become the standard of care in certain cases. This webinar highlights the importance of a thorough diagnosis and proper case selection, and it will show the decision tree that the author follows for immediacy, with a strong emphasis on 3D imaging. Using the adequate implant design and tools will make these procedures more predictable. To obtain excellent esthetic results, the understanding and execution of different techniques have to be mastered by the clinician. Some of these procedures will require the use of different biomaterials, and the properties and indication of each will be discussed.



## Raise the bar in predictability with Straumann® SLActive® Osseopromoting properties of the SLActive surface: clinical learnings

#### Webinar details

- Osseointegration is now well established and the focus is shifting towards achieving ideal aesthetics, minimising patient morbidity and achieving successful outcomes in compromised sites and patients.
- The Straumann® SLActive® surface and Roxolid® material offer opportunities to rehabilitate patients with **minimal morbidity and cost-effective treatment protocols** by mitigating risk and avoiding the need for major bone augmentation.
- Learning objectives:
  - Osseopromoting properties of SLActive
  - Important dimensions for predictably achieving and maintaining aesthetically optimised implant restorations
  - Provide a clinical perspective on hydrophilic implants in challenging situations



watch webinar



**Dr. Shakeel Shahdad**London, United Kingdom

#### Commented clinical case

Immediate double-arch restoration with Straumann® Pro Arch BLX

#### The speaker



**Dr. João Caramês** Lisbon, Portugal

#### Webinar details

- Initial situation: 60-year old male, healthy, no bone defects. Moderate resorption in the mandible and maxilla. Generalised severe chronic periodontitis.
- Treatment: fixed immediate rehabilitation on four implants in the mandible and six implants in the maxilla. Tilting of the posterior implants due to limited bone availability in the maxilla. Temporary restoration: acrylic, metal-reinforced provisional prosthesis. Planned final restoration: zirconia ceramic bridge.



## Commented clinical case

Immediate guided full-arch rehabilitation with Straumann® Pro Arch BLT

#### Webinar details

- Initial situation: over 80-year old female with hopeless dentition in the mandible. The patient's wish is an immediate fixed rehabilitation.
- Treatment: teeth extraction and bone reduction followed by guided placement of six straight BLT implants and immediate loading of a fixed full-arch prosthesis



watch webinar



**Dr. Massimo Frosecchi** Florence, Italy

#### Commented clinical case

Immediate restoration in the esthetic zone with Straumann® BLT

#### The speaker



**Dr. Arndt Happe** Münster, Germany

#### Webinar details

- Initial situation: 30-year old female with failing left lateral maxillary incisor due to damaged root.
- **Treatment:** atraumatic tooth extraction followed by flapless surgery, immediate implant placement, connective tissue graft and immediate temporary restoration with crown shell. After 3 months: final restoration with zirconia crown on Variobase®.





